UNITED STATES

SECURITIES AND EXCHANGE COMMISSION

WASHINGTON, D.C. 20549

FORM 8-K

CURRENT REPORT
Pursuant to Section 13 or 15(d) of the Securities Exchange Act of 1934

Date of Report (Date of Earliest Event Reported):

March 9, 2022

INNOVATE CORP.

(Exact r	name of registrant as specified in its charter)	
Delaware	001-35210	54-1708481
(State or other jurisdiction of incorporation)	(Commission File Number)	(I.R.S. Employer Identification No.)
295 Madison Avenue, 12th Floor New York, NY		10017
(Address of principal executive offices)		(Zip Code)
Registrant's telephone number, including area code:		(212) 235-2690
Former nam	e or former address, if changed since last repor	t
Check the appropriate box below if the Form 8-K filing is intended to simultaneously satisfy the fili Written communications pursuant to Rule 425 under the Securities Act (17 CFR 230.425) Soliciting material pursuant to Rule 14a-12 under the Exchange Act (17 CFR 240.14a-12) Pre-commencement communications pursuant to Rule 14d-2(b) under the Exchange Act (Pre-commencement communications pursuant to Rule 13e-4(c) under the Exchange Act (Securities registered pursuant to Section 12(b) of the Act:	(17 CFR 240.14d-2(b))	following provisions (see General Instruction A.2. below):
Title of each class	Trading Symbol	Name of each exchange on which registered
Common Stock, par value \$0.001 per share	VATE	New York Stock Exchange
Preferred Stock Purchase Rights	N/A	New York Stock Exchange
Indicate by check mark whether the registrant is an emerging growth company as defined in as (§240.12b-2 of this chapter). Emerging growth company If an emerging growth company, indicate by check mark if the registrant has elected not to use the end of the Exchange Act.		

Item 2.02 Results of Operations and Financial Condition

On March 9, 2022, INNOVATE Corp. (F/K/A HC2 Holdings, Inc.) (the "Company") issued a press release setting forth its results for the year ended December 31, 2021 (the "Earnings Release") and posted the INNOVATE Corp Year-End 2021 Conference Call investor presentation to its Investor Relations section of the Company's website at http://www.innovatecorp.com.

A copy of the Earnings Release and the investor presentation are attached hereto as Exhibits 99.1 and 99.2, respectively, and are incorporated herein by reference.

The information in Item 2.02 of this Current Report on Form 8-K, including Exhibits 99.1 and 99.2, is being furnished and shall not be deemed "filed" for purposes of Section 18 of the Securities Exchange Act of 1934, as amended (the "Exchange Act"), or otherwise subject to the liabilities of that Section, nor shall it be deemed incorporated by reference into any of the Company's filings under the Securities Act of 1933, as amended, or the Exchange Act, whether made before or after the date hereof and regardless of any general incorporation language in such filings, except to the extent expressly set forth by specific reference in such a filing.

Item 7.01 Regulation FD Disclosure

As previously announced, the Company will conduct a conference call today, Wednesday, March 9, 2022 at 4:30 p.m. The presentation slides to be used during the call, attached hereto as Exhibit 99.2, will be available on the "Investor Relations" section of the Company's website (https://www.innovatecorp.com) immediately prior to the call. The conference call and the presentation slides will be simultaneously webcast on the "Investor Relations" section of the Company's website beginning at 4:30 p.m. ET on Wednesday, March 9, 2022. The information contained in, or that can be accessed through the Company's website is not a part of this filing.

The information set forth in (and incorporated by reference into) this Item 7.01, including Exhibit 99.2, shall not be deemed "filed" for purposes of Section 18 of the Exchange Act or otherwise subject to the liabilities of that Section. The information in this Item 7.01, including Exhibit 99.2, shall not be incorporated by reference into any filing under the Securities Act of 1933, as amended, or the Exchange Act, except as shall be expressly set forth by specific reference in such a filing.

Item 9.01 Financial Statements and Exhibits

d. Exhibits

H	Exhibit √o.	Description
9	9.1	Press Release of INNOVATE Corp., dated March 9, 2022
9	9.2	INNOVATE Corp. Year-End 2021 Conference Call Investor Presentation
1	04	Cover Page Interactive Data File (formatted as Inline XBRL and contained in Exhibit 101).

SIGNATURES

Pursuant to the requirements of the Securities Exchange Act of 1934, the registrant has duly caused this report to be signed on its behalf by the undersigned hereunto duly authorized.

INNOVATE Corp.

March 9, 2022 By: /s/ Michael J. Sena

Name: Michael J. Sena Title: Chief Financial Officer



NOT FOR IMMEDIATE RELEASE

INNOVATE Corp. Announces Fourth Quarter and Full Year 2021 Results

- Infrastructure: DBM Global delivers record revenue of \$383.4 million in the fourth quarter and maintains backlog level primed for a successful 2022 -

- Life Sciences: R2 started shipping Glacial Spa to China in preparation for launch -
- Spectrum: Broadcasting expands footprint into 12 new designated market areas -

New York, March 9, 2022 - INNOVATE Corp. ("INNOVATE" or the "Company") (NYSE: VATE) announced today its consolidated results for the fourth quarter and fiscal year ended December 31, 2021.

Financial Summary

(in millions, except per share amounts)		Thre	е Мо	nths Ended Decem	ber 31,	Twelve Months Ended December 31,						
	2021			2020	Increase / (Decrease)		2021		2020	Increase / (Decrease)		
Revenue	\$	394.8	\$	178.0	121.8 %	\$	1,205.2	\$	716.9	68.1 %		
Net loss attributable to common stock and participating preferred stockholders	\$	(5.2)	\$	(7.1)	26.8 %	\$	(229.7)	\$	(95.6)	(140.3)%		
Diluted loss per share - Net loss attributable to common stock and participating preferred shareholders	\$	(0.07)	\$	(0.11)	36.4 %	\$	(2.98)	\$	(1.88)	(58.5)%		
Total Adjusted EBITDA ⁽¹⁾	\$	22.1	\$	10.0	121.0 %	\$	43.9	\$	25.5	72.2 %		

Commentary

"2021 was a record year for INNOVATE as our strategic transformation continues. We have made excellent progress across all three of our operating segments and have continued that strong momentum into 2022," said Avie Glazer, Chairman of INNOVATE. "Infrastructure achieved \$1.2 billion dollars in revenue for 2021 while maintaining a strong backlog and generating substantial free cash flow. In Life Sciences, R2 and MediBeacon made significant headway in 2021 as the addressable market for their products remains large and attractive. Lastly, Spectrum delivered its fifth consecutive quarter of profitability and added 21 newly constructed broadcast stations in January. We are pleased with our 2021 results with a full year of our new strategy under our belts and believe that each of our three operating segments are positioned to drive sustained future growth."

"We delivered strong fourth quarter financial results which capped a successful year for INNOVATE," said Wayne Barr, Jr., Chief Executive Officer of INNOVATE. "In 2021, we pulled on various levers to generate value from each of our segments: acquiring Banker Steel, in Infrastructure, which gives DBM Global presence in key strategic geographic regions; infusing \$15 million into R2,

⁽¹⁾ Reconciliation of GAAP to Non-GAAP measures follows
(2) Note that Total Adjusted EBITDA excludes results for discontinued operations

in Life Sciences, to accelerate efforts recognizing the massive market opportunity; and continuing the construction of stations, in Spectrum, while inking new deals with key networks. We believe there is still a tremendous amount of value in each of these operating assets and a long runway for continued growth. As we look forward to the rest of 2022, we will continue to execute our game plan and further create value for our stakeholders."

Fourth Quarter 2021 Highlights and Recent Highlights

- The Company achieved revenue and Adjusted EBITDA growth of 121.8% and 121.0%, respectively.
- Broadcasting extended the maturity on the \$52 million of outstanding debt to November of 2022 and repurchased the approximately \$2 million of debt outstanding at DTV using proceeds from non-core station sales.

<u>Infrastructure</u>

- DBM Global achieved record revenue as demand in the commercial and industrial construction markets remained strong in the fourth quarter.
- For the fourth quarter of 2021, DBM Global reported revenue of \$383.4 million, an increase of 129.6% compared to \$167.0 million in the prior year quarter. Net Income was \$8.6 million, compared to \$2.8 million for the prior year quarter. Adjusted EBITDA increased to \$28.8 million from \$17.4 million in the prior year quarter.
- DBM Global's total backlog increased to \$1,580.9 million as of December 31, 2021, up from \$394.5 million as of December 31, 2020. Taking into consideration awarded, but not yet signed contracts, backlog would have been approximately \$1,875 million at the end of the fourth quarter of 2021, compared to \$608 million at the end of the fourth quarter of 2020.

Life Sciences

R2 started shipping the Glacial Spa product to China, in anticipation of its upcoming launch in China.

Spectrum

- In January, Broadcasting completed the construction of 21 new broadcast stations, adding 12 new designated market areas to Broadcasting's already extensive coverage area.
- In the fourth quarter of 2021, Broadcasting renewed carriage agreements with long-standing clients such as Sony Media's GetTV and LATV network, among others.
- Altogether, today there are more than 70 networks using the Broadcasting distribution platform sponsored by a broad range of media companies that include CBS, NBC Universal, Scripps, Weigel, Freemantle, Qurate, Cisneros Media, and belN Sports, along with others.
- Broadcasting increased distribution for beIN Sports XTRA, both the English and Spanish networks, in more than a dozen new markets. beIN Sports XTRA is 24/7 networks offering the most comprehensive, free ad-supported live sports programming "over the air". Today the English EXTRA network is carried on 157 Broadcasting stations and the Spanish XTRA network, which launched on September 1, 2021, is now on 135 Broadcasting stations.
- For the fourth quarter of 2021, Broadcasting reported revenue of \$10.7 million, a decrease of 2.7% compared to \$11.0 million in the prior year quarter. The decrease was primarily driven by lower advertising revenue at the Broadcasting network business.
- For the fourth quarter of 2021, Broadcasting reported Net Loss of \$3.3 million compared to Net Income \$10.0 million in the prior year quarter. Prior year results included \$16.6 million of gains on the sale of stations. Adjusted EBITDA was \$1.6 million, compared to an Adjusted EBITDA of \$1.2 million in the prior year quarter. Broadcasting's results for the quarter reflect the significant efforts to improve operations and reduce costs across the platform, the sale of high-cost non-core stations and the growth in revenues described above, which led to the fifth consecutive quarter of positive Adjusted EBITDA.

As of December 31, 2021, Broadcasting operated 238 stations, of which 224 are currently connected to its CentralCast system. The total Broadcasting footprint includes operating stations in 103 markets in the U.S. and Puerto Rico, including operating stations in 34 of the top 35 DMAs.
3

Fourth Quarter and Full Year Financial Highlights

Revenue: For the fourth quarter of 2021, INNOVATE consolidated revenue from continuing operations was \$394.8 million, an increase of 121.8% compared to \$178.0 million for the prior year quarter. The increase in revenue was due primarily to the Company's Infrastructure segment, driven by the contribution from Banker Steel, which was acquired in the second quarter of 2021, as well as from higher revenues across DBM Global's service offerings attributable to timing of project work under execution and backlog mix. For the full year 2021, consolidated net revenue was \$1,205.2 million compared to \$716.9 million in 2020.

REVENUE by OPERATING SEGMENT (in millions) Three Months Ended December 31, Twelve Months Ended December 31, 2021 2020 se / (Decrease) 2021 2020 Increase / (Decre Infrastructure 383.4 167.0 216.4 1,159.7 676.6 483.1 0.7 10.7 Consolidated INNOVATE 178.0 216.8 716.9

• Net Income (Loss): For the fourth quarter of 2021, INNOVATE reported a Net Loss attributable to common stock and participating preferred stockholders of \$5.2 million, or \$0.07 per fully diluted share, compared to a Net Loss of \$7.1 million, or \$0.11 per fully diluted share, for the prior year quarter. For the full year 2021, Net Loss attributable to common and participating preferred stockholders was \$229.7M, or \$2.98 per fully diluted share, compared to a Net Loss of \$95.6 million, or \$1.88 per fully diluted share, in the full year 2020. The increase in the Net Loss was driven by Income (Loss) from Discontinued Operations as a result of the sale of the Insurance segment in 2021. The increase from discontinued operations was offset in part by the gain from the sale of Beyond6 in 2021 and the loss recognized on the sale of Global Marine System Limited recorded during 2020. Continuing operations further contributed to the increased loss due to the gain on the sale of INNOVATE's 30% interest in the Huawei Marine joint venture, net of the associated tax expense, and was offset in part by a reduction in INNOVATE's interest expense attributable to the 2021 refinancing of our senior secured debt, as well as from the Infrastructure segment, driven by the contribution from Banker Steel, which was acquired in the second quarter of 2021.

NET INCOME (LOSS) by OPERATING SEGMENT

(in millions)	Three M	Months Ended December 3	l,	Twelve Months Ended December 31,				
	-	2021	2020	Increase / (Decrease)	2021	2020	Increase / (Decrease)	
Infrastructure	\$	8\$6	2\$8	5\$8	1669	6\$8	10.1	
Life Sciences		(6.2)	(5.7)	(0.5)	(19.8)	(14.4)	(5.4)	
Spectrum		(3.3)	10.0	(13.3)	(12.9)	(13.8)	0.9	
Non-operating Corporate		(6.2)	(18.2)	12.0	(64.2)	(90.2)	26.0	
Other and Eliminations		2.4	(0.6)	3.0	2.4	68.0	(65.6)	
Net (loss) income attributable to INNOVATE Corp., excluding discontinued operations	\$	(4\$7)	(11\$)	7\$0	(77\$6)	(43\$6)	(34.0)	
Net (loss) income from discontinued operations		_	7.0	(7.0)	(149.9)	(48.4)	(101.5)	
Net loss attributable to INNOVATE Corp.	\$	(4\$7)	(4.7)		(227.5)	(92.0)	(135.5)	
Less: Preferred dividends and deemed dividends from conversions		0.5	2.4	(1.9)	2.2	3.6	(1.4)	
Net loss attributable to common stock and participating preferred stockholders	\$	(5.2)	(73)	1\$9	(229\$7)	(95\$6)	(134.1)	

Adjusted EBITDA: For the fourth quarter of 2021, Total Adjusted EBITDA, which excludes discontinued operations, was \$22.1 million, compared to Total Adjusted EBITDA of \$10.0 million for the prior year quarter. The increase in fourth quarter Adjusted EBITDA can be attributed to the contribution from Banker Steel at the Infrastructure segment, which was acquired in the second quarter of 2021, as well as the equity investment in the Huawei Marine joint venture, as it produced higher income than in the comparable period, which is generally attributable to the timing of turnkey project work. The increase was partially offset from continued pressure on the Industrials business, the completion of a highly profitable project at the design business in the 3rd quarter and modest increases in overhead expenses at Infrastructure and an increase in bonus expense at Non-operating Corporate. For the full year 2021, Total Adjusted EBITDA, was \$43.9 million, compared to \$25.5 million in 2020.

ADJUSTED EBITDA by OPERATING SEGMENT

(in millions)	<u> </u>		Three Months E	nded December 31	1,		Twelve Months Ended December 31,						
	-	2021	2	2020	20 Increase / (Decrease)		2021		2020		Increase/(Decrease		
Infrastructure	\$	28.8	\$	17.4	\$	11.4	\$	78.4	\$	63.2	\$	15.2	
Life Sciences		(8.2)		(7.9)		(0.3)		(27.6)		(22.5)		(5.1)	
Spectrum		1.6		1.2		0.4		6.9		(1.2)		8.1	
Non-operating Corporate		(4.5)		(3.3)		(1.2)		(18.0)		(15.6)		(2.4)	
Other and Eliminations		4.4		2.6		1.8		4.2		1.6		2.6	
Total Adjusted EBITDA	\$	22.1	\$	10.0	\$	12.1	\$	43.9	\$	25.5	\$	18.4	

• Balance Sheet: As of December 31, 2021, INNOVATE had cash and cash equivalents of \$45.5 million compared to \$43.8 million as of December 31, 2020. On a stand-alone basis, as of December 31, 2021, the Corporate segment had cash and cash equivalents of \$22.0 million compared to \$27.5 million at December 31, 2020.

Conference Call

INNOVATE will host a live conference call to discuss its fourth quarter and full year 2021 financial results and operations today at 4:30 p.m. ET. The Company will post an earnings supplemental presentation in the Investor Relations section of the INNOVATE website at innovate-ir.com, to accompany the conference call. Dial-in instructions for the conference call and the replay follows.

- Live Webcast and Call. A live webcast of the conference call can be accessed by interested parties through the Investor Relations section of the INNOVATE website at innovate-ir.com.
 - Dial-in: 1-877-705-6003 (Domestic Toll Free) / 1-201-493-6725 (Toll/International)
 - Participant Entry Number: 13726780

• Conference Replay*

- Dial-in: 1-844-512-2921 (Domestic Toll Free) / 1-412-317-6671 (Toll/International)
- Conference Number: 13726780
- *Available approximately two hours after the end of the conference call through March 23, 2022.

About INNOVATE Corp.

INNOVATE Corp., is a portfolio of best-in-class assets in three key areas of the new economy – Infrastructure, Life Sciences and Spectrum. Dedicated to stakeholder capitalism, INNOVATE employs over 4,300 people across its subsidiaries. For more information, please visit: www.INNOVATECorp.com.

Contacts

Investor Contact:

Anthony Rozmus ir@innovatecorp.com

(212) 235-2691

Media Contact:

Reevemark

Paul Caminiti/Pam Greene/Luc Herbowy INNOVATE.Team@reevemark.com

(212) 433-4600

Non-GAAP Financial Measures

In this press release, INNOVATE refers to certain financial measures that are not presented in accordance with U.S. generally accepted accounting principles ("GAAP"), including Total Adjusted EBITDA (excluding discontinued operations) and Adjusted EBITDA for its operating segments.

Adjusted EBITDA

Management believes that Adjusted EBITDA provides investors with meaningful information for gaining an understanding of our results as it is frequently used by the financial community to provide insight into an organization's operating trends and facilitates comparisons between peer companies, since interest, taxes, depreciation, amortization and the other items listed in the definition of Adjusted EBITDA below can differ greatly between organizations as a result of differing capital structures and tax strategies. Adjusted EBITDA can also be a useful measure of a company's ability to service debt. While management believes that non-U.S. GAAP measurements are useful supplemental information, such adjusted results are not intended to replace our U.S. GAAP financial results. Using Adjusted EBITDA as a performance measure has inherent limitations as an analytical tool as compared to net income (loss) or other U.S. GAAP financial measures, as this non-GAAP measure excludes certain items, including items that are recurring in nature, which may be meaningful to investors. As a result of the exclusions, Adjusted EBITDA should not be considered in isolation and does not purport to be an alternative to net income (loss) or other U.S. GAAP financial measures as a measure of our operating performance. Adjusted EBITDA excludes the results of operations and any consolidating eliminations of our Insurance segment.

The calculation of Adjusted EBITDA, as defined by us, consists of Net income (loss) as adjusted for discontinued operations; depreciation and amortization; Other operating (income) expense, which is inclusive of (gain) loss on sale or disposal of assets, lease termination costs, asset impairment expense and FCC reimbursements; interest expense; net gain (loss) on contingent consideration; loss on early extinguishment or restructuring of debt; other (income) expense, net; foreign currency transaction (gain) loss included in cost of revenue; income tax (benefit) expense; noncontrolling interest; bonus to be settled in equity; share-based compensation expense; non-recurring items; costs associated with the COVID-19 pandemic, and acquisition and disposition costs.

Management recognizes that using Adjusted EBITDA as a performance measure has inherent limitations as an analytical tool as compared to net income (loss) or other GAAP financial measures, as these non-GAAP measures exclude certain items, including items that are recurring in nature, which may be meaningful to investors.

Cautionary Statement Regarding Forward-Looking Statements

Safe Harbor Statement under the Private Securities Litigation Reform Act of 1995: This press release contains, and certain oral statements made by our representatives from time to time may contain, "forward-looking statements." Generally, forward-looking statements include information describing actions, events, results, strategies and expectations and are generally identifiable by use of the words "believes," "expects," "intends," "anticipates," "plans," "seeks," "estimates," "projects," "may," "will," "could," "might," or "continues" or similar expressions. Such forward-looking statements are based on current expectations and inherently involve certain risks, assumptions and uncertainties. The forward-looking statements in this presentation include, without limitation, any statements regarding INNOVATE's inability to predict the extent to which the COVID-19 pandemic and related impacts will continue to adversely impact INNOVATE's business operations, financial performance, results of operations, financial position, the prices of INNOVATE's securities and the achievement of INNOVATE's strategic objectives, and changes in macroeconomic and market conditions and market volatility (including developments and volatility arising from the COVID-19 pandemic), including interest rates, the value of securities and other financial assets, and the impact of such changes and volatility on INNOVATE's financial position. Such statements are based on the beliefs and assumptions of INNOVATE's management and the management of INNOVATE's subsidiaries and portfolio companies.

The Company believes these judgments are reasonable, but you should understand that these statements are not guarantees of performance, results or the creation of stockholder value and the Company's actual results could differ materially from those expressed or implied in the forward-looking statements due to a variety of important factors, both positive and negative, including those that may be identified in subsequent statements and reports filed with the Securities and Exchange Commission ("SEC"), including in our reports on Forms 10-K, 10-Q, and 8-K. Such important factors include, without limitation: developments relating to on-going hostilities in Ukraine, the severity, magnitude and duration of the COVID-19 pandemic, including impacts of the pandemic and of businesses' and governments' responses to the pandemic on INNOVATE's operations and personnel, and on commercial activity and demand across our businesses, capital market conditions, including the ability of INNOVATE and INNOVATE's subsidiaries to raise capital; the ability of INNOVATE's subsidiaries and portfolio companies to generate sufficient net income and cash flows to make upstream cash distributions; volatility in the trading price of INNOVATE common stock; the ability of INNOVATE and its subsidiaries and portfolio companies to identify any suitable future acquisition or disposition opportunities; our ability to realize efficiencies, cost savings, income and margin improvements, growth, economies of scale and other anticipated benefits of strategic transactions; difficulties related to the integration of financial reporting of acquired or target businesses; difficulties completing pending and future acquisitions and dispositions; effects of litigation, indemnification claims, and other contingent liabilities; changes in regulations and tax laws; and risks that may affect the performance of the operating subsidiaries and portfolio companies of INNOVATE.

Although INNOVATE believes its expectations and assumptions regarding its future operating performance are reasonable, there can be no assurance that the expectations reflected herein will be achieved. These risks and other important factors discussed under the caption "Risk Factors" in our most recent Annual Report on Form 10-K filed with the SEC, and our other reports filed with the SEC could cause actual results to differ materially from those indicated by the forward-looking statements made in this presentation.

You should not place undue reliance on forward-looking statements. All forward-looking statements attributable to INNOVATE or persons acting on its behalf are expressly qualified in their entirety by the foregoing cautionary statements. All such statements speak only as of the date made, and unless legally required, INNOVATE undertakes no obligation to update or revise publicly any forward-looking statements, whether as a result of new information, future events or otherwise

INNOVATE CORP. CONDENSED CONSOLIDATED STATEMENTS OF OPERATIONS⁽¹⁾ (in millions, except per share amounts)

		(Unau			Twelve Months Ended December 31.				
		Three Months En	ded December 31, 2020		Twelve Months Er	nded De	2020		
	•					•			
Revenue	\$	394.8	•	0 \$	1,205.2	\$	716.9		
Cost of revenue		333.1	140.		1,021.5		588.5		
Gross profit		61.7	37.	2	183.7		128.4		
Operating expenses:				_					
Selling, general and administrative		47.4	36.		168.3		145.5		
Depreciation and amortization		7.8	4.		25.4		17.7		
Other operating loss (gain)		(0.4)	(13.		0.6		(6.5)		
Loss from operations		6.9	10.	3	(10.6)		(28.3)		
Other (expense) income:									
Interest expense		(12.5)	(18.		(59.1)		(74.8)		
Loss on early extinguishment or restructuring of debt		_	(0.		(12.5)		(9.4)		
Loss from equity investees		2.0	0.		(2.8)		(3.4)		
Other income (expense)		(0.1)	(3.	3)	4.3		69.2		
Loss from continuing operations before income taxes		(3.7)	(11.	7)	(80.7)		(46.7)		
Income tax expense		(1.8)	(3.	3)	(5.6)		(7.0)		
Loss from continuing operations		(5.5)	(15.	0)	(86.3)		(53.7)		
Loss from discontinued operations (including loss on sale of \$159.9 million and \$44.1 million for the years ended December 31, 2021 and 2020, respectively)		_	7.	0	(149.9)		(48.4)		
Net loss		(5.5)	(8.	0)	(236.2)		(102.1)		
Net loss attributable to noncontrolling interest and redeemable noncontrolling interest		0.8	3.		8.7		10.1		
Net loss attributable to INNOVATE Corp.		(4.7)	(4.		(227.5)		(92.0)		
Less: Preferred dividends and deemed dividends from conversions		0.5	2.	_	2.2		3.6		
Net loss attributable to common stock and participating preferred stockholders	\$			1) \$	(229.7)	\$	(95.6)		
	_			<u> </u>		÷	(
Loss per common share - continuing operations									
Basic	\$	(0.07)	\$ (0.2	2) \$	(1.05)	\$	(1.25)		
Diluted	\$	(0.07)	\$ (0.2	2) \$	(1.05)	\$	(1.25)		
Loss per common share - discontinued operations									
Basic	\$	_	\$ 0.1	1 \$	(1.93)	\$	(0.63)		
Diluted	\$	_	\$ 0.1	1 \$	(1.93)	\$	(0.63)		
Loss per share - Net loss attributable to common stock and participating preferred stockholders									
Basic	\$	(0.07)		1) \$	(2.98)		(1.88)		
Diluted	\$	(0.07)	\$ (0.1	1) \$	(2.98)	\$	(1.88)		
Weighted average common shares outstanding:									
Basic		77.3	61.	2	77.1		50.3		
Diluted		77.3	61.	2	77.1		50.3		

⁽¹⁾ The financial statements for the twelve months ended December 31, 2021 and 2020 are derived from the audited financial statements.

INNOVATE CORP. CONDENSED CONSOLIDATED BALANCE SHEET⁽¹⁾ (in millions, except share amounts)

Accounts receivable, nert 257 158		December 31, 2021		December 31, 2020
Cacha drash equivalents	Assets	·		
Accounts receivable, net 247.1 1 Contract asses 118.6 1 Inventory 170 1 Access held for sale 15.2 5.5 Access held for sale 15.0 5.5 Disclamenta 45.0 1 Disclamenta 45.0 1 Disclamenta 15.0 1 Deferred tax sace 3.0 1 Poporty, plant and equipment, net 15.7 1 Condred 127.4 1 Inangables, net 208.1 1 Other assets 7.33 1 Total saces 7.33 1 Total saces 8 1.5 Accomeny people \$ 1.5 Contract indivities 9 5 Contract indivities 9 5 <td>Current assets</td> <td></td> <td></td> <td></td>	Current assets			
Connet asses 1186 Iaventory 170 Restricted cash 20 Asses helf for sale 155 Other current asses 4425 Inventory 4426 Inventory 50 Popersy, plant and equipment, net 107 Property, plant and equipment, net 107 Other assets 733 Trala Jacobs 5 Other assets 733 Trala Jacobs 5 Account possible for sale 5 Current Isabilities 93 Current Isabilities 93 Accounts payable 5 Contract Isabilities 93 Courset Isabilities 93 Courset Isabilities 93 Other courset Isabilities 15 Other courset Isabilities 15 Deferred tax askilly 15 Deferred tax askilly 15 Deferred tax askilly 15 Deferred tax askilly 15 Tools Isabilities 15 <t< td=""><td>Cash and cash equivalents</td><td>\$</td><td>45.5</td><td>\$ 43.8</td></t<>	Cash and cash equivalents	\$	45.5	\$ 43.8
Present	Accounts receivable, net	2	47.1	134.7
Restricted and for sale 1.5 5.5 5.5 5.5 5.5 5.5 5.5 5.5 5.5 5.5 5.5 5.5 5.5 6.0 1.00	Contract assets	1	18.6	86.6
Asset biel for ale 15 5.5 Ober current assets 44.5 6.5 Investments 5.6 6.5 Defered has asset 3.0 8.0 Property plant and equipment, et 1.0 1.0 Goodwill 1.27 1.0 1.0 Intangibles, et 2.0 7.3 1.0 1.0 Total assets 5.0 7.0 5.0 7.0 5.0 7.0 5.0 7.0 5.0 7.0 5.0 7.0	Inventory		17.0	9.9
Observation sasers 10.9 6.6 6.6 6.0	Restricted cash		2.0	1.5
Maria Mari	Assets held for sale		1.5	5,942.1
Deferred tax asset	Other current assets		10.9	8.7
Defered as sased 3.0 1.0	Total current assets	4	12.6	6,227.3
Property plant and equipment net 1954	Investments		56.0	55.4
Goodwill Intangible, net 2024 1 Other assets 733 7 Total assets 5 1,000 5 6 4	Deferred tax asset		3.0	3.0
Goodwill Interplike, pet 2024 1 Other assets 733 7 Total assets 5 1,000 5 6 4		1	59.9	112.8
Interplace (Differ asset) 2014				111.0
Obes asses 75.3 75.0 Total assets 75.0 80.0 80.0 Libilities tempera equity and stockholder' (defici) equity Total assets				172.1
Tablitic semporary equity and stockholders' (defici) equity				42.2
Current Itabilities, temporary equity and stockholders' (deficit) equity Current Itabilities S 192 S 192 S 192 S 193 S 1				
Carrous liabilities		<u>Ψ 1,0</u>	-0.0	0,720.0
Accumes payable \$ 179.2 \$ Accumed liabilities 93.4 4 Current portion of debt obligations 69.5 4 Current portion of debt obligations 79.1 5.3 Check current liabilities 18.3 5.5 Other current liabilities 43.5 5.5 Deferred tax liability 9.1 5.5 Deferred tax liabilities 55.6 1 Other liabilities 63.3 1 Total current portion of debt obligations 55.8 1 Other liabilities 9.1 5.5 Total Current portion of debt obligations 6.3 1 Other liabilities 9.1 6.3 Total current liabilities 6.3 1 Commens test controlled liabilities 1.06.7 6.1 Commens test controlled liabilities 1.06.7 6.1 Temporary equity 8.1 8.1 8.1 Perfered stock 8.2 9.2 8.2 9.2 9.2 9.2 9.2 9.2 9.2	Liabilities, temporary equity and stockholders' (deficit) equity			
Accrued liabilities 93.4 Current portion of debt obligations 69.5 4 Contract liabilities 79.1 5.3 Liabilities held for sale ————————————————————————————————————				
Accured liabilities 93.4 Current portion of debt obligations 69.5 4 Contract liabilities 79.1 5.3 Liabilities held for sale ————————————————————————————————————	Accounts payable	\$ 1	79.2	\$ 69.7
Contract liabilities 79,1 Liabilities led for sale — 5,3 Other current liabilities 18,8 18,8 Total current liabilities 49,9 5,5 Deferred tat, liability 9,1 1 Debe colligations 556,8 1 Other liabilities 63,3 1 Total liability 6,3 6 Total liability 1,06,2 6,1 Total liabilities 1,06,2 6,1 Total liability 6,1 6,1 Total liability 6,1 6,2 Total liability 6,1 6,3 Total liability 6,1 6,3 Total liability 6,1 6,3 Total liability 6,1 6,3 Total liability 6,1 6,8 Total liability 6,1 6,8 Total liability 6,1 6,2 6 Total killity 6,1 6,2			93.4	77.1
Contract liabilities 79,1 Liabilities led for sale — 5,3 Other current liabilities 18,8 18,8 Total current liabilities 49,9 5,5 Deferred tat, liability 9,1 1 Debe colligations 556,8 1 Other liabilities 63,3 1 Total liability 6,3 6 Total liability 1,06,2 6,1 Total liabilities 1,06,2 6,1 Total liability 6,1 6,1 Total liability 6,1 6,2 Total liability 6,1 6,3 Total liability 6,1 6,3 Total liability 6,1 6,3 Total liability 6,1 6,3 Total liability 6,1 6,8 Total liability 6,1 6,8 Total liability 6,1 6,2 6 Total killity 6,1 6,2	Current portion of debt obligations		69.5	433.6
Content Cont				33.2
Other current liabilities 18.3 5.5 Total current liabilities 43.05 5.5 Deferend ax liability 55.68 1 Other lobigations 55.68 1 Other liabilities 10.06 5.63 1 Total liability 1,068.7 6,1 Commitments and contingencies 2 5.0 Temperary equity 18.8 1.8			_	5,306.7
Total current liabilities 439.5 5.5 Defer data liability 9.1 9.1 Debt obligations 556.6 1 Other liabilities 63.3 - Total liabilities 1,068.7 6,1 Committed and contingencies - - Temporary equity 18.8 - Prefered stock 49.3 - Redeemable noncontrolling interest 49.3 - Total temporary equity 6.1 - Stockholders' (deficit) equity 0.1 - Common stock, 50,001 par value 0.1 - Shares authorized: 160,000,000 at December 31, 2021 and December 31, 2021, respectively - - Shares outstanding: 77,936,748 and 76,726,833 at December 31, 2021 and December 31, 2020, respectively - - Additional paid-in- capital 330.6 3 Treasury stock, at cost: 1,389,216 and 1,109,751 shares at December 31, 2021 and December 31, 2020, respectively - - Accumulated deficit (416.2) (1 Accumulated other comprehensive income 6.4			18.3	12.9
Defered tax liability 9.1 Det obligations 556.8 1 Other liabilities 1,068.7 6,1 Total liabilities 1,068.7 6,1 Commitments and contingencies 8 6,1 Temporary equity 18.8 8 6 18.8	Total current liabilities			5,933.2
Debt obligations 556.8 1 Other liabilities 63.3 1 Commitments and contingencies 8.1 1 Temporary equity 8.1 8 Preferred stock 49.3 1 Redeemable noncontrolling interest 49.3 1 Stockholders' (deficit) equity 0.1 1 Common stock, \$0.001 par value 0.1 1 Shares authorized: 160,000,000 at December 31, 2021 and December 31, 2020, respectively 0.1 1 Shares soutstanding: 77,836,748 and 76,726,835 at December 31, 2021 and December 31, 2020, respectively 330.6 33 Additional paid-in capital 330.6 33 Treasury stock, at cost: 1,389,216 and 1,109,751 shares at December 31, 2021 and December 31, 2020, respectively (5.2) Accumulated deficit (416.2) (1 Accumulated officit copitis 6.4 3 Total INNOVATE Corp. stockholders' (deficit) equity (84.3) 5 Noncontrolling interest 28.1 5	Deferred tax liability			7.0
Other liabilities 63.3 Total liabilities 1,068.7 6,1 Commitments and contingencies 8.7 6,1 Temporary equity Prefered stock 18.8 8.2 9.2 Redeemable noncontrolling interest 49.3 9.2 9.2 1.2		5		127.9
Total liabilities 1,068.7 6,1 Commitments and contingencies Commitments and contingencies Committer of the control ling interest 18.8 18.8 18.8 18.9 18.0				39.8
Commitments and contingencies Temporary equity 18.8 18.8 18.9 18.8 18.9				6,107.9
Temporary equity 18.8 Redeemable noncontrolling interest 49.3 Total temporary equity 68.1 Stockholders' (deficit) equity 0.1 Shares subthorized: 16,000,000 at December 31, 2021 and December 31, 2020, respectively 5 hares issued: 79,225,964 and 77,836,586 at December 31, 2021 and December 31, 2020, respectively Shares outstanding: 77,836,748 and 76,726,835 at December 31, 2021 and December 31, 2020, respectively 330.6 3 Additional paid-in capital 330.6 3 Treasury stock, at cost: 1,389,216 and 1,109,751 shares at December 31, 2021, respectively (5.2) Accumulated deficit (416.2) (1.4 Accumulated other comprehensive income 6.4 3 Total INVOVATE Corp. stockholders' (deficit) equity (84.3) 5 Noncontrolling interest (84.3) 5	Commitments and contingencies		70.7	0,10715
Preferred stock 18.8 Redeemable noncontrolling interest 49.3 Total temporary equity 68.1 Stockholders' (deficit) equity 0.1 Common stock, \$0.001 par value 0.1 Shares authorized: 160,000,000 at December 31, 2021 and December 31, 2020, respectively 3.05 Shares soutstanding: 77,836,748 and 76,726,835 at December 31, 2021 and December 31, 2020, respectively 33.06 3 Additional paid-in capital 33.0 3 3 Treasury stock, at cost: 1,389,216 and 1,109,751 shares at December 31, 2021 and December 31, 2020, respectively (5.2) 4 Accumulated deficit (416.2) (1 Accumulated offer comprehensive income 6.4 3 Total INNOVATE Corp. stockholders' (deficit) equity (84.3) 5 Noncontrolling interest (84.3) 5	Temporary equity			
Total temporary equity 68.1 Stockholders' (deficit) equity 0.1 Common stock, \$0.001 par value 0.1 Shares authorized: 160,000,000 at December 31, 2021 and December 31, 2020, respectively 5 hares issued: 79,225,964 and 77,836,586 at December 31, 2021 and December 31, 2020, respectively Shares outstanding: 77,836,748 and 76,726,835 at December 31, 2021 and December 31, 2020, respectively 330.6 33 Additional paid-in capital 330.6 35 Treasury stock, at cost: 1,389,216 and 1,109,751 shares at December 31, 2021 and December 31, 2020, respectively (5.2) Accumulated deficit (416.2) (1 Accumulated other comprehensive income 6.4 3 Total INNOVATE Corp. stockholders' (deficit) equity (84.3) 5 Noncontrolling interest 28.1			18.8	10.4
Total temporary equity 68.1 Stockholders' (deficit) equity 0.1 Common stock, \$0.001 par value 0.1 Shares authorized: 160,000,000 at December 31, 2021 and December 31, 2020, respectively 3.0. Shares outstanding: 77,836,548 and 76,726,835 at December 31, 2021 and December 31, 2020, respectively 3.0.6 3.0.6 Additional paid-in capital 3.0.6 3.0.6 3.0.6 Treasury stock, at cost: 1,389,216 and 1,109,751 shares at December 31, 2021 and December 31, 2020, respectively (5.2) Accumulated deficit (416.2) (1.2 Accumulated other comprehensive income 6.4 3.3 Total INNOVATE Corp. stockholders' (deficit) equity (84.3) 5.5 Noncontrolling interest 28.1	Redeemable noncontrolling interest		49.3	5.3
Stockholders' (deficit) equity 0.1 Common stock, \$0.001 par value 0.1 Shares authorized: 160,000,000 at December 31, 2021 and December 31, 2020, respectively	The state of the s		58.1	15.7
Common stock, \$0.001 par value 0.1 Shares authorized: 160,000,000 at December 31, 2021 and December 31, 2020, respectively				
Shares authorized: 160,000,000 at December 31, 2021 and December 31, 2020, respectively 381,000 Shares issued: 79,225,964 and 77,836,586 at December 31, 2021 and December 31, 2020, respectively 330,6 33 Additional paid-in capital 330,6 33 Treasury stock, at cost: 1,389,216 and 1,109,751 shares at December 31, 2021 and December 31, 2020, respectively (5,2) Accumulated deficit (416,2) (1 Accumulated comprehensive income 6,4 3 Total INNOVATE Corp. stockholders' (deficit) equity (84,3) 5 Noncontrolling interest 28,1			0.1	0.1
Shares issued: 79,225,964 and 77,836,586 at December 31, 2021 and December 31, 2020, respectively 330.6 3 Additional paid-in capital 330.6 3 Treasury stock, at cost: 1,389,216 and 1,109,751 shares at December 31, 2021 and December 31, 2020, respectively (5.2) Accumulated deficit (416.2) (1 Accumulated other comprehensive income 6.4 3 Total INDOVATE Corp. stockholders' (deficit) equity (84.3) 5 Noncontrolling interest 28.1				
Shares outstanding: 77,836,748 and 76,726,835 at December 31, 2021 and December 31, 2020, respectively 330.6 3 Additional paid-in capital (5.2) Treasury stock, at cost: 1,389,216 and 1,109,751 shares at December 31, 2021 and December 31, 2020, respectively (5.2) Accumulated deficit (416.2) (1 Accumulated other comprehensive income 6.4 3 Total INNOVATE Corp. stockholders' (deficit) equity (84.3) 5 Noncontrolling interest 28.1				
Additional paid-in capital 330.6 3 Treasury stock, at cost: 1,389,216 and 1,109,751 shares at December 31, 2021 and December 31, 2020, respectively (5.2) Accumulated deficit (416.2) (1 Accumulated other comprehensive income 6.4 3 Total INNOVATE Corp. stockholders' (deficit) equity (84.3) 5 Noncontrolling interest 28.1				
Treasury stock, at cost: 1,389,216 and 1,109,751 shares at December 31, 2021 and December 31, 2020, respectively (5.2) Accumulated deficit (416.2) (1 Accumulated other comprehensive income 6.4 3 Total INNOVATE Corp. stockholders' (deficit) equity (84.3) 5 Noncontrolling interest 28.1		3	30.6	355.7
Accumulated deficit (416.2) (1 Accumulated other comprehensive income 6.4 3 Total INNOVATE Corp. stockholders' (deficit) equity (84.3) 5 Noncontrolling interest 28.1				(4.2)
Accumulated other comprehensive income 6.4 3 Total INNOVATE Corp. stockholders' (deficit) equity (84.3) 5 Noncontrolling interest 28.1				(188.7)
Total INNOVATE Corp. stockholders' (deficit) equity (84.3) 5 Noncontrolling interest 28.1		(.		396.9
Noncontrolling interest 28.1				559.8
				40.4
Total stockholders' (deficit) equity (56.2)	Total stockholders' (deficit) equity			600.2
	· · · · ·			

⁽¹⁾ The financial statements as of December 31, 2021 and 2020 are derived from the audited financial statements.

INNOVATE CORP. RECONCILIATION OF NET INCOME (LOSS) TO ADJUSTED EBITDA (Unaudited)

(in millions)	Three Months ended December 31, 2021									
		Infrastructure	Life Sciences	Spectrum	Non-operating Corporate	Other and Elimination	11	NNOVATE		
Net (loss) attributable to INNOVATE Corp.	_						\$	(4.7)		
Less: Discontinued operations								_		
Net Income (loss) attributable to INNOVATE Corp., excluding discontinued operations	\$	8.6	\$ (6.2)	\$ (3.3)	\$ (6.2)	\$ 2.4	\$	(4.7)		
Adjustments to reconcile net income (loss) to Adjusted EBITDA:										
Depreciation and amortization		6.0	0.1	1.7	_	_		7.8		
Depreciation and amortization (included in cost of revenue)		3.8	_	_	_	_		3.8		
Asset impairment expense		_	_	0.1	_	_		0.1		
FCC Reimbursements		_	_	(0.4)	_	_		(0.4)		
(Gain) loss on sale or disposal of assets		0.3	_	(0.4)	_	_		(0.1)		
Interest expense		2.2	_	2.1	8.2	_		12.5		
Other (income) expense, net		0.2	_	1.6	(1.7)	_		0.1		
Income tax expense (benefit)		6.4	_	0.3	(5.8)	0.9		1.8		
Noncontrolling interest		0.9	(2.2)	(0.4)	_	0.9		(0.8)		
Share-based compensation expense		_	0.1	_	0.6	_		0.7		
Nonrecurring Items		0.2	_	_	_	_		0.2		
COVID-19 Costs		0.3	_	_	_	_		0.3		
Acquisition and disposition costs		(0.1)	_	0.3	0.4	0.2		8.0		
Adjusted EBITDA	\$	28.8	\$ (8.2)	\$ 1.6	\$ (4.5)	\$ 4.4	\$	22.1		

(in millions)	Three Months ended December 31, 2020											
		Infrastructure		Life Sciences	Spectrum		Non-operating Corporate	Other and Elimination		INNOVATE		
Net (loss) attributable to INNOVATE Corp.									\$	(4.7)		
Less: Discontinued operations										7.0		
Net Income (loss) attributable to INNOVATE Corp., excluding discontinued operations	\$	2.8	\$	(5.7)	\$	10.0	\$ (18.2)	\$ (0.6)	\$	(11.7)		
Adjustments to reconcile net income (loss) to Adjusted EBITDA:												
Depreciation and amortization		2.7		_		1.7	_	_		4.4		
Depreciation and amortization (included in cost of revenue)		2.2		_		_	_	_		2.2		
Asset impairment expense		_		_		2.6	_	_		2.6		
(Gain) loss on sale or disposal of assets		0.3		_	(16.6)	_	_		(16.3)		
Interest expense		2.0		_		4.4	12.2	_		18.6		
Loss on early extinguishment or restructuring of debt		_		_		_	0.2	_		0.2		
Other (income) expense, net		0.5		(0.1)		0.6	2.9	_		3.9		
Income tax expense (benefit)		1.7		_		0.3	(1.4)	2.7		3.3		
Noncontrolling interest		0.4		(2.2)		(1.8)	_	0.3		(3.3)		
Share-based compensation expense		_		0.1		_	0.2	_		0.3		
Nonrecurring Items		0.5		_		_	_	_		0.5		
COVID-19 Costs		4.2		_		_	_	_		4.2		
Acquisition and disposition costs		0.1		_		_	0.8	0.2		1.1		
Adjusted EBITDA	\$	17.4	\$	(7.9)	\$	1.2	\$ (3.3)	\$ 2.6	\$	10.0		

INNOVATE CORP. RECONCILIATION OF NET INCOME (LOSS) TO ADJUSTED EBITDA (Unaudited)

	Infr	astructure	Life Sciences	Spectrum	Non-operating Corporate	Other and Eliminations	INNOVATE
Net (loss) attributable to INNOVATE Corp.				•		\$	(227.5
Less: Discontinued operations							(149.9
Net Income (loss) attributable to INNOVATE Corp., excluding discontinued operations	\$	16.9 \$	(19.8) \$	(12.9)	\$ (64.2)	\$ 2.4 \$	(77.6
Adjustments to reconcile net income (loss) to Adjusted EBITDA:							
Depreciation and amortization		19.1	0.2	6.0	0.1	_	25.4
Depreciation and amortization (included in cost of revenue)		12.2	_	_	_	_	12.2
Other operating expenses		0.4	_	0.2	_	_	0.6
Interest expense		8.5	_	9.2	41.4	_	59.1
Other (income) expense, net		(4.0)	_	3.9	(4.2)	_	(4.3
Loss on early extinguishment or restructuring of debt		1.5	_	1.0	10.0	_	12.5
Income tax expense (benefit)		10.5	_	0.3	(6.1)	0.9	5.6
Noncontrolling interest		1.8	(8.2)	(2.3)	_	_	(8.7
Share-based compensation expense		_	0.2	0.6	1.6	_	2.4
Nonrecurring items		0.5	_	_	0.5	_	1.0
COVID-19 costs		8.6	_	_	_	_	8.6
Acquisition and disposition costs		2.4		0.9	2.9	0.9	7.1
Adjusted EBITDA	\$	78.4 \$	(27.6) \$	6.9	\$ (18.0)	\$ 4.2 \$	43.9
(in millions)				Twelve Months ended	December 31, 2020		

(in millions)	Twelve Months ended December 31, 2020											
		Infrastructure	Life Sciences	Spectrum	Non-operating Corporate	Other and Eliminations		INNOVATE				
Net (loss) attributable to INNOVATE Corp.	·						\$	(92.0)				
Less: Discontinued operations								(48.4)				
Net Income (loss) attributable to INNOVATE Corp., excluding discontinued operations	\$	6.8	\$ (14.4)	\$ (13.8)	\$ (90.2)	\$ 68.0	\$	(43.6)				
Adjustments to reconcile net income (loss) to Adjusted EBITDA:												
Depreciation and amortization		10.7	0.1	6.8	0.1	_		17.7				
Depreciation and amortization (included in cost of revenue)		9.1	_	_	_	_		9.1				
Other operating (income) expenses		0.1	0.1	(6.6)	_	_		(6.4)				
Interest expense		8.5	_	14.7	51.6	_		74.8				
Loss on early extinguishment or restructuring of debt		_	_	_	9.4	_		9.4				
Other (income) expense, net		0.5	(2.3)	1.9	2.1	(71.3)		(69.1)				
Income tax expense (benefit)		4.2	_	0.3	0.2	2.3		7.0				
Noncontrolling interest		0.6	(6.2)	(5.3)	_	0.8		(10.1)				
Bonus to be settled in equity		_	_	_	(0.5)	_		(0.5)				
Share-based compensation expense		_	0.2	0.3	2.4	_		2.9				
Nonrecurring items		2.7	_	_	5.4	_		8.1				
COVID-19 costs		19.4	_	_	_	_		19.4				
Acquisition and disposition costs		0.6		0.5	3.9	1.8		6.8				
Adjusted EBITDA	\$	63.2	\$ (22.5)	\$ (1.2)	\$ (15.6)	\$ 1.6	\$	25.5				



INNOVATE Corp.

Q4 2021 Earnings Release Supplement

March 9, 2022

Safe Harbor Disclaimers



Cautionary Statement Regarding Forward-Looking Statements

Safe Harbor Statement under the Private Securities Litigation Reform Act of 1995: This presentation contains, and certain oral statements made by our representatives from time to time may contain, "forward-looking statements." Generally, forward-looking statements include information describing actions, events, results, strategies and expectations and are generally identifiable by use of the words 'believes," 'expects," 'intends," 'anticipates," 'polans," 'seeks," 'estimates, "projects," 'may," 'will," 'could," 'might," or 'continues' or similar expressions. Such forward-looking statements are based on current expectations and inherently involve certain risks, assumptions and varient expressions statements in this presentation include, without limitation, any statements regarding our inability to predict the extent to which the COVID-19 pandemic and related impacts will continue to adversely impact INNOVATE's subsiness operations, financial position, the prices of INNOVATE's surfuse and the achievement of INNOVATE's and changes in macroeconomic and market conditions and market volatility (including developments and volatility arising from the COVID-19 pandemic), including interest rates, the value of securities and the management of INNOVATE's subsidiaries and portfolio companies.

INNOVATE believes these judgments are reasonable, but you should understand that these statements are not guarantees of performance, results or the creation of stockholder value and our actual results could differ materially from those expressed or implied in the forward-looking statements due to a variety of important factors, both positive and negative, including those that may be identified in subsequent statements and reports filed with the Securities and Exchange Commission ("SEC"), including in our reports on Forms 10-K, 10-Q, and 8-K. Such important factors include, without limitation: developments relating to on-going hostilities in Ukraine, the seventy, magnitude and duration of the COVID-19 pandemic, including impacts of the pandemic and of businesses' and governments' responses to the pandemic on INNOVATE's operations and personnel, and on commercial activity and demand across our businesses, capital market conditions, including the ability of INNOVATE and into INNOVATE and INNOVATE's subsidiaries and portfolio companies to generate sufficient net income and cash flows to make upstream cash distributions; volatility in the trading price of INNOVATE common stock; the ability of INNOVATE and its subsidiaries and portfolio companies to identify any suitable future acquisition or disposition opportunities; our ability to realize efficiencies, cost savings, income and margin improvements, growth, economies of scale and other anticipated benefits of strategic transactions; difficulties related to the integration of financial reporting of acquired or target businesses; difficulties completing pending and future acquisitions and dispositions; effects of litigation, indemnification claims, and other contingent liabilities; changes in regulations and tax laws; and risks that may affect the performance of the operating subsidiaries and portfolio companies to financial reporting of acquired or target businesses; difficulties completing pending and future acquisitions and dispositions; effects of litigation, inde

Although INNOVATE believes its expectations and assumptions regarding its future operating performance are reasonable, there can be no assurance that the expectations reflected herein will be achieved. These risks and other important factors discussed under the caption "Risk Factors" in our most recent Annual Report on Form 10-K filed with the SEC, and our other reports filed with the SEC could cause actual results to differ materially from those indicated by the forward-looking statements made in this presentation.

You should not place undue reliance on forward-looking statements. All forward-looking statements attributable to INNOVATE or persons acting on its behalf are expressly qualified in their entirely by the foregoing cautionary statements. All such statements speak only as of the date made, and unless legally required, INNOVATE undertakes no obligation to update or revise publicly any forward-looking statements, whether as a result of new information, future events or otherwise.

Safe Harbor Disclaimers



Non-GAAP Financial Measures

In this earnings release supplement, INNOVATE refers to certain financial measures that are not presented in accordance with U.S. generally accepted accounting principles ("GAAP"), including Adjusted EBITDA, which excludes results for discontinued operations, and Adjusted EBITDA for its operating segments.

Adjusted EBITDA

Adjusted EBITDA is not a measurement recognized under U.S. GAAP. In addition, other companies may define Adjusted EBITDA differently than we do, which could limit its usefulness.

Management believes that Adjusted EBITDA provides investors with meaningful information for gaining an understanding of our results as it is frequently used by the financial community to provide insight into an organization's operating trends and facilitates comparisons between peer companies, since interest, taxes, depreciation, amortization and the other items listed in the definition of Adjusted EBITDA below can differ greatly between organizations as a result of differing capital structures and tax strategies. Adjusted EBITDA can also be a useful measure of a company's ability to service debt. While management believes that non-U.S. GAAP measurements are useful supplemental information, such adjusted results are not intended to replace our U.S. GAAP financial results. Using Adjusted EBITDA as a performance measure has inherent limitations as an analytical tool as compared to net income (loss) or other U.S. GAAP financial measures as a result of the exclusions, Adjusted EBITDA should not be considered in isolation and does not purport to be an alternative to net income (loss) or other U.S. GAAP financial measures as a measure of our operating performance. Adjusted EBITDA excludes the results of operations and any consolidating eliminations of our insurance segment.

The calculation of Adjusted EBITDA, as defined by us, consists of Net income (loss) as adjusted for discontinued operations; depreciation and amortization; Other operating (income) expense, which is inclusive of (gain) loss on sale or disposal of assets, lease termination costs, asset impairment expense and FCC reimbursements; interest expense; net gain (loss) on contingent consideration; loss on early extinguishment or restructuring of debt; gain (loss) on sale of subsidiaries; other (income) expense, net; foreign currency transaction (gain) loss included in cost of revenue; income tax (benefit) expense; non-recurring items; costs associated with the COVID-19 pandemic and acquisition and disposition costs.

Third Party Sources

Third party information presented in this earnings release supplement is based on sources we believe to be reliable, however there can be no assurance information so presented will prove accurate in whole or in part.

Full Year 2021 Highlights



2021 was a Transformational Year for INNOVATE Corp.

- Sharpened strategic focus on three best-in-class assets
- Strengthened capital structure and improved financial flexibility
- Changed name to INNOVATE Corp.
- DBM acquired Banker Steel
- Infused R2 Technologies with \$15 million in Series C funding
- R2 Technologies' Novel Glacial Rx® System Earned Third FDA Indication and Unique Product Code
- Spectrum achieved Adjusted EBITDA profitability for all four quarters

Strategic advancements position INNOVATE for operational excellence in 2022

© INNOVATE Corp. 2022

Segment Highlights





Infrastructure Highlights

- Reported Backlog = \$1.6B
- Total adjusted backlog⁽¹⁾ = \$1.9B
- Converting backlog to revenue while maintaining backlog levels
- Backlog provides revenue visibility for 2022 and beyond
- Point of sale margins improving sequentially



Life Sciences Highlights



 R2 commenced shipping Glacial Spa to China

MediBeacon

 MediBeacon is planning to submit IDE application to the FDA for US Pivotal Study in the second quarter 2022



Spectrum Highlights

- 4Q21 Net Loss of \$3.3M, and Adjusted EBITDA⁽²⁾ of \$1.6M
- Full year 12/31/2021 Adjusted EBITDA⁽²⁾ of \$6.9M
- Completed construction of 21 new broadcast stations in January 2022
- Renewed carriage agreements with long-standing clients such as Sony Media's GetTV and LATV network.
- Increased distribution for beIN Sports EXTRA in more than a dozen new markets.

5

Adjusted Backlog takes into consideration awarded, but not yet signed contracts.
 See Appendix for reconciliation of Non-GAAP to U.S. GAAP.

Q4 2021 Financial Highlights



Revenue				
(\$ millions)	-	4Q21	4Q20	
Infrastructure	\$	383.4	\$ 167.0	
Life Sciences		0.7	-	
Spectrum		10.7	11.0	
Consolidated INNOVATE	\$	394.8	\$ 178.0	

Net Income Attrib. to INNOVATE Corp. & Adj. EBITDA 4Q21

(3.3) 1.6

2.4

Consolidated O4 Results

- Revenue increased \$216.8M or 121.8% driven by our Infrastructure segment, due primarily to DBM's recent acquisition of Banker Steel and increases across the DBM platform
- Net Loss attributable to common stock and participating preferred stockholders of \$5.2M, driven mainly by the loss on the sale of the Insurance segment
- Adjusted EBITDA increased by \$12.1M to \$22.1M driven by contribution from Banker Steel at Infrastructure

Infrastructure

- Net Income of \$8.6M
- \$28.8M in Adjusted EBITDA; contracted backlog of \$1.6B (Adjusted ~\$1.9B⁽³⁾), compared to \$394.5M at

4Q20

(0.6)

\$ (4.7)

\$ 7.0

- \$ 8.6 \$ 28.8 \$ 2.8 \$ 17.4 **■** \$1.6M in Adjusted EBITDA
- (6.2) (6.2) (5.7) (7.9) Fifth consecutive quarter of positive Adjusted EBITDA contribution

10.0 1.2 Life Sciences

- Non-operating Corporate (6.2) (4.5) (18.2) (3.3) R2 started shipping Glacial Spa product to China ahead of upcoming launch.
 - 2.6 Non-operating Corporate
- Consolidated INNOVATE, Excluding Disc Ops \$ (4.7) \$ 22.1 \$ (11.7) \$ 10.0

Fourth Quarter Consolidated Revenue and Adjusted EBITDA grew 122% and 121%, respectively, year-over-year

Discontinued Operations Net Income Attrib. to INNOVATE Corp.

Infrastructure

(1) Net Income attributable to INNOVATE Corp.
(2) See Appendix for reconciliation of Non-GAAP to U.S. GAAP.
(3) Adjusted Backlog takes into consideration awarded, but not yet signed contracts.

© INNOVATE Corp. 2022

Segment Highlights - Infrastructure

DBM Global ("DBM")



Overview

- 129.6% revenue increase due to the acquisition of Banker Steel as well as higher revenues across DBM's service offering
- Adjusted EBITDA increase can be attributed by the contribution from Banker Steel, partially offset by continued pressure on the Industrials business, the completion of a highly profitable project at the design business in the 3rd quarter and modest increases in overhead expenses
- Reported backlog level of \$1.6B maintained from last quarter
- Taking into consideration awarded but not yet signed contracts, adjusted backlog was ~\$1.9B

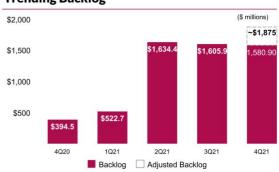
Near-Term Focus

- Strong backlog provides runway for future cash generation of the business
- Convert backlog to revenue while maintaining backlog levels by adding larger projects to deep pipeline

Financials

(\$ millions)	4Q21	4Q20		
Revenue	\$ 383.4	\$	167.0	
Net Income	\$ 8.6	\$	2.8	
Adjusted EBITDA (1)	\$ 28.8	\$	17.4	

Trending Backlog



See Appendix for reconciliation of Non-GAAP to U.S. GAAP.
 All data as of December 31, 2021 unless otherwise noted.

© INNOVATE Corp. 2022

Segment Highlights - Life Sciences

Pansend Life Sciences ("Pansend")



R2 Technologies



MediBeacon



- Glacial Spa
 - Started shipping to China ahead of upcoming product launch there
- Plans to submit IDE application to the FDA for their U.S. Pivotal Study in the second quarter
 - First step ahead of beginning U.S. Pivotal Study
 - Review process for application is 30 days
- Global Pivotal Study expanded to include China, expected to start in first half 2022

Summary of Investments

Company	Investment to Date	Equity %	Fully Diluted %
R2 Technologies	\$42.4M	56.4%	50.9%
MediBeacon	\$24.9M	47.2%	41.5%
Genovel	\$3.8M	80.0%	75.2%
Triple Ring	\$3.0M	25.8%	22.9%

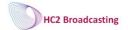
⁽¹⁾ Investment-to-date totals and equity ownership percentages are as of December 31, 2021.

© INNOVATE Corp. 2022

⁽²⁾ MediBeacon agents and devices are not approved for human use by any regulatory agenc

Segment Highlights - Spectrum

HC2 Broadcasting ("Broadcasting")



Overview

- Fifth consecutive quarter of positive Adjusted EBITDA contribution
- Renewed carriage agreements with long-standing clients such as Sony Media's GetTV and LATV network, among others.
- Increased distribution for beIN Sports EXTRA, both the English and Spanish networks, in more than a dozen new markets.
- More than 70 networks using the Broadcasting distribution platform today sponsored by a broad range of media companies that include CBS, NBC Universal, Scripps, Weigel, Freemantle, Qurate, Cisneros Media, and beliN Sports, along with others
- In January, completed the construction of 21 new broadcast stations

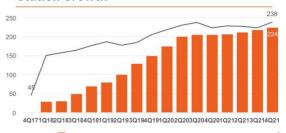
Near-Term Focus

- Continue business development and sign up large content providers; strong pipeline of pending lease agreements or revenue shares across multiple markets
- Explore ATSC 3.0 technologies that offer expanded capability and use of Broadcasting's spectrum

Fί	n	a	n	CÌ	a	ls

(\$ millions)	4	Q21	4Q20	
Station Group	\$	5.0	\$ 4.3	
Network ("Azteca")		5.7	6.7	
Revenue	\$	10.7	\$ 11.0	
Net (Loss) Income	\$	(3.3)	\$ 10.0	
Adjusted EBITDA (1)	\$	1.6	\$ 1.2	

Station Growth



(1) See Appendix for reconciliation of Non-GAAP to U.S. GAAP

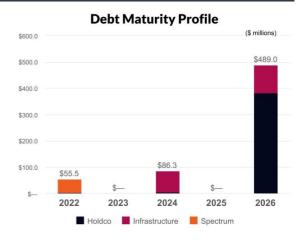
© INNOVATE Corp. 2022

■ Central Cast Integrated — Operating Stations

Current Credit Picture



(\$ millions)	Maturity	0	ec-21	ec-20
11.50% Senior Secured Notes	2021	\$	-	\$ 340.4
8.50% Senior Secured Notes	2026		330.0	1.
7.50% Convertible Senior Notes	2022		3.2	55.0
7.50% Convertible Senior Notes	2026		51.8	-
Line of Credit (1)	2024		5.0	15.0
Infrastructure Debt	Various		188.6	110.5
Spectrum Debt	Various		52.2	55.7
Total Principal Outstanding		\$	630.8	\$ 576.6
Unamortized OID and DFC			(4.5)	(15.1
Total Debt		\$	626.3	\$ 561.5
Cash & Cash Equivalents (2)			45.5	43.8
Net Debt		\$	580.8	\$ 517.7





Appendix

Select GAAP Financials & Non-GAAP Reconciliations

INNOVATE Selected GAAP Financials

Income Statement - Unaudited



12

(in millions)	Th	nree Months ended	December 31,	Twe	Twelve Months ended December 31,			
		2021	2020	V -	2021	2020		
Revenue	\$	394.8 \$	178.0	\$	1,205.2 \$	716.9		
Cost of revenue		333.1	140.8		1,021.5	588.5		
Gross profit		61.7	37.2	0	183.7	128.4		
Operating expenses:								
Selling, general and administrative		47.4	36.3		168.3	145.5		
Depreciation and amortization		7.8	4.4		25.4	17.7		
Other operating loss (gain)		(0.4)	(13.8)		0.6	(6.5)		
Loss from operations		6.9	10.3		(10.6)	(28.3)		
Other (expense) income:						***		
Interest expense		(12.5)	(18.6)		(59.1)	(74.8		
Loss on early extinguishment or restructuring of debt		-	(0.2)		(12.5)	(9.4		
Loss from equity investees		2.0	0.6		(2.8)	(3.4		
Other income (expense)		(0.1)	(3.8)		4.3	69.2		
Loss from continuing operations before income taxes		(3.7)	(11.7)		(80.7)	(46.7		
Income tax expense		(1.8)	(3.3)		(5.6)	(7.0		
Loss from continuing operations	80.	(5.5)	(15.0)		(86.3)	(53.7		
Loss from discontinued operations (including loss on sale of \$159.9 million and \$44.1 million for the years ended December 31, 2021 and 2020, respectively)								
		_	7.0		(149.9)	(48.4		
Net loss		(5.5)	(8.0)		(236.2)	(102.1		
Net loss attributable to noncontrolling interest and redeemable noncontrolling interest	- 1	0.8	3.3		8.7	10.1		
Net loss attributable to INNOVATE Corp.		(4.7)	(4.7)		(227.5)	(92.0		
Less: Preferred dividends and deemed dividends from conversions		0.5	2.4		2.2	3.6		
Net loss attributable to common stock and participating preferred stockholders	\$	(5.2) \$	(7.1)	\$	(229.7) \$	(95.6)		



Reconciliation of U.S. GAAP Income (Loss) to Adjusted EBITDA

(in millions)				The	ree Mont	hs ended	December 3	1, 202	21	
	Infras	tructure	Life	e Sciences	Spec	trum	Non-operati Corporate	ng	Other and Elimination	INNOVATE
Net (loss) attributable to INNOVATE Corp.	0.			- 100						\$ (4.
Less: Discontinued operations										_
Net Income (loss) attributable to INNOVATE Corp., excluding discontinued operations	\$	8.6	\$	(6.2)	\$	(3.3)	\$	6.2)	\$ 2.4	\$ (4.
Adjustments to reconcile net income (loss) to Adjusted EBITDA:										
Depreciation and amortization		6.0		0.1		1.7		1	_	7.
Depreciation and amortization (included in cost of revenue)		3.8		-		_		_	:	3.
Asset impairment expense		_		_		0.1		_	_	0.
FCC Reimbursements		-		-		(0.4)		-	_	(0.
(Gain) loss on sale or disposal of assets		0.3		_		(0.4)			_	(0.
Interest expense		2.2		_		2.1		8.2	_	12.
Other (income) expense, net		0.2		_		1.6		1.7)	_	0.
Income tax expense (benefit)		6.4		_		0.3		(5.8)	0.9	1.8
Noncontrolling interest		0.9		(2.2)		(0.4)		_	0.9	(0.
Share-based compensation expense		_		0.1		_		0.6	_	0.
Nonrecurring Items		0.2		_		_			_	0.:
COVID-19 Costs		0.3		1-		-		_	_	0.3
Acquisition and disposition costs		(0.1)		_		0.3		0.4	0.2	0.0
Adjusted EBITDA	\$	28.8	\$	(8.2)	\$	1.6	\$	4.5)	\$ 4.4	\$ 22.





(in millions)		Twelve Months ended December 31, 2021									
		Infrastructure			Spectrum	Non-operating Corporate	Other and Eliminations	INNOVATE			
Net (loss) attributable to INNOVATE Corp.	10							\$	(227.5)		
Less: Discontinued operations									(149.9)		
Net Income (loss) attributable to INNOVATE Corp., excluding discontinued operations	\$	16.9	\$ (19.8)	\$	(12.9)	\$ (64.2)	\$ 2.4	\$	(77.6)		
Adjustments to reconcile net income (loss) to Adjusted EBITDA:											
Depreciation and amortization		19.1	0.2		6.0	0.1	_		25.4		
Depreciation and amortization (included in cost of revenue)		12.2	1 -		-	_	-		12.2		
Other operating expenses		0.4	_		0.2	_	_		0.6		
Interest expense		8.5	-		9.2	41.4	-		59.1		
Other (income) expense, net		(4.0)	_		3.9	(4.2)	_		(4.3)		
Loss on early extinguishment or restructuring of debt		1.5	_		1.0	10.0	_		12.5		
Income tax expense (benefit)		10.5	_		0.3	(6.1)	0.9		5.6		
Noncontrolling interest		1.8	(8.2))	(2.3)	_	_		(8.7)		
Share-based compensation expense		_	0.2		0.6	1.6			2.4		
Nonrecurring items		0.5	_		_	0.5	_		1.0		
COVID-19 costs		8.6	_		_	_	_		8.6		
Acquisition and disposition costs		2.4			0.9	2.9	0.9		7.1		
Adjusted EBITDA	\$	78.4	\$ (27.6)	\$	6.9	\$ (18.0)	\$ 4.2	\$	43.9		





(in millions)		Three Months ended December 31, 2020									
	Infra	astructure	Life Sciences		Spectrum	Non-operating Corporate	Other and Elimination	INN	OVATE		
Net (loss) attributable to INNOVATE Corp.								s	(4.7)		
Less: Discontinued operations									7.0		
Net Income (loss) attributable to INNOVATE Corp., excluding discontinued operations	\$	2.8	\$ (5.	7) 5	10.0	\$ (18.2)	\$ (0.6)	\$	(11.7)		
Adjustments to reconcile net income (loss) to Adjusted EBITDA:											
Depreciation and amortization		2.7	-	_	1.7	_	_		4.4		
Depreciation and amortization (included in cost of revenue)		2.2	-	_	_	-	_		2.2		
Asset impairment expense			-	-	2.6	_	_		2.6		
(Gain) loss on sale or disposal of assets		0.3	-	-	(16.6)	_	_		(16.3)		
Interest expense		2.0	-	-	4.4	12.2	_		18.6		
Loss on early extinguishment or restructuring of debt		_	-	-	_	0.2	-		0.2		
Other (income) expense, net		0.5	(0.	1)	0.6	2.9	_		3.9		
Income tax expense (benefit)		1.7	-	_	0.3	(1.4)	2.7		3.3		
Noncontrolling interest		0.4	(2.	2)	(1.8)	_	0.3		(3.3)		
Share-based compensation expense		-	0.	1	_	0.2	-		0.3		
Nonrecurring Items		0.5	-	_	_	_	_		0.5		
COVID-19 Costs		4.2	-		_	_	_		4.2		
Acquisition and disposition costs		0.1	_	-	_	0.8	0.2		1.1		
Adjusted EBITDA	\$	17.4	\$ (7.	9) \$	1.2	\$ (3.3)	\$ 2.6	\$	10.0		

© INNOVATE Corp. 2022 15





(in millions)		Twelve Months ended December 31, 2020									
	Infra	structure	Life Sc	iences	Spe	ctrum	Non-operating Corporate	Other and Eliminations	INNOVA	TE	
Net (loss) attributable to INNOVATE Corp.									\$	(92.0)	
Less: Discontinued operations										(48.4)	
Net Income (loss) attributable to INNOVATE Corp., excluding discontinued operations	\$	6.8	\$	(14.4)	\$	(13.8)	\$ (90.2)	\$ 68.0	\$	(43.6)	
Adjustments to reconcile net income (loss) to Adjusted EBITDA:											
Depreciation and amortization		10.7		0.1		6.8	0.1	_		17.7	
Depreciation and amortization (included in cost of revenue)		9.1		_		_	_	_		9.1	
Other operating (income) expenses		0.1		0.1		(6.6)		_		(6.4)	
Interest expense		8.5		_		14.7	51.6	-		74.8	
Loss on early extinguishment or restructuring of debt		-		_		_	9.4	_		9.4	
Other (income) expense, net		0.5		(2.3)		1.9	2.1	(71.3)	,	(69.1)	
Income tax expense (benefit)		4.2		_		0.3	0.2	2.3		7.0	
Noncontrolling interest		0.6		(6.2)		(5.3)	_	0.8		(10.1)	
Bonus to be settled in equity		-		-		_	(0.5)	-		(0.5)	
Share-based compensation expense				0.2		0.3	2.4	_		2.9	
Nonrecurring items		2.7		_		_	5.4	_		8.1	
COVID-19 costs		19.4		_		-	_	_		19.4	
Acquisition and disposition costs		0.6		_		0.5	3.9	1.8		6.8	
Adjusted EBITDA	\$	63.2	\$	(22.5)	\$	(1.2)	\$ (15.6)	\$ 1.6	\$	25.5	

© INNOVATE Corp. 2022 16